Product Data Sheet

P/N: MceL OXLF

MceL OXLF Oxygen Sensor (O₂)

Introduction The MceL OXLF is a miniature high performance, long life, lead free oxygen sensor designed for all safety applications.

Key Features: Long life, exceptional stability, resilient to challenging environments, high performance.

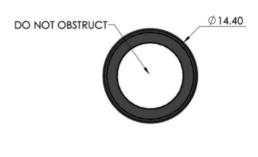
| Performance Characteristics | | |
|-----------------------------|--------------------------------|--|
| Output signal | 0.07 ± 0.03 mA in air | |
| Zero Current (Offset) | < 0.4% vol. O2 | |
| T90 Response Time | < 10 seconds | |
| Measurement Range | 0 - 25% Oxygen | |
| Maximum Overload | 30% Oxygen | |
| Linearity | S = K log _e (1/1-C) | |
| Warm Up Time | See Note 1 | |
| Electrical Bias Voltage | -600 ± 10 mV | |

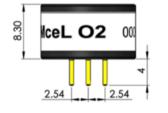
| Environmental Details | | |
|---|--|--|
| Temperature Range Continuous | -40°C to +60°C | |
| Pressure Range | 800 to 1200 mbar | |
| Operating Humidity Range (non-condensing) | 15% to 90% RH (continuous) 0 - 99% RH (short tem) | |

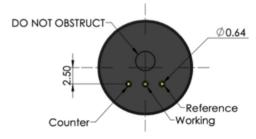
Important Note:

All performance data is based on conditions at 20°C, 50%RH and 1 atm using DD Scientific recommended circuitry.

Sensor performance is temperature dependent, and please contact DD Scientific for temperature performance other than 20°C.







Product Dimensions
All dimensions in mm
All tolerances ±0.15 mm



Product Data Sheet

P/N: MceL OXLF

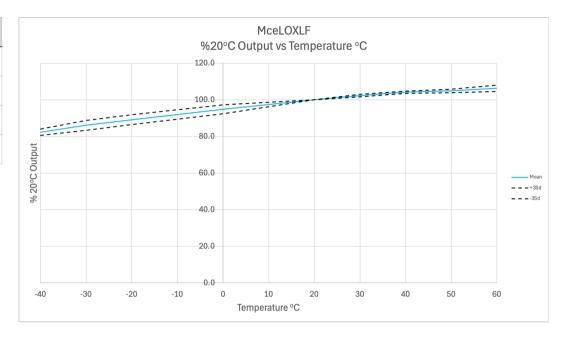
MceL OXLF Oxygen Sensor (O₂)

| Lifetime Details | |
|--------------------------|---------------------------------|
| Long Term Output Drift | < 5% over operating life |
| Recommended Storage Temp | 0°C to 20°C |
| Expected Operating Life | > 60 months in air (STP) |
| Standard Warranty | 24 months from date of dispatch |

| Intrinsic Safety Data | | |
|---|--------|--|
| Maximum current in normal operation (pure O2) | 0.01 A | |
| Maximum o/c Voltage (10 to 100% O2) | | |
| Maximum s/c Current (10 to 100% O2) | | |

Note 1: When bias is not applied to the sensor, it will become saturated with oxygen gas which is consumed when the bias is reapplied. This results in a settling time which can be as long as 15 minutes. During this time, the sensor may not meet all of the performance parameters provided in this datasheet.

Note 2: In order to function correctly, the rear of the sensor must not be blocked and adequate venting must be available when the sensor is fitted to an analyser or detector.



WARNING: By the nature of the technology used, any electrochemical gas sensor offered by DD Scientific can potentially fail to meet specification without warning. Although DD Scientific Ltd makes every effort to ensure the reliability of our products of this type, where life safety is a performance requirement of the product, we recommend that all sensors and instruments using these sensors are checked for response to gas before use.

Every effort has been made to ensure the accuracy of this document at the time of printing. In accordance with the company's policy of continued product improvement

DD ŚCIENTIFIC Limited reserves the right to make product changes without notice. No liability is accepted for any consequential losses, injury or damage resulting from the use of this document or from any omissions or errors herein. The data is given for guidance only. It does not constitute a specification or an offer for sale. The products are always subject to a program of improvement and testing which may result in some changes in the characteristics quoted. As the products may be used by the client in circumstances beyond the knowledge and control of DD SCIENTIFIC Limited, we cannot give any warranty as to the relevance of these particulars to an application. It is the clients' responsibility to carry out the necessary tests to determine the usefulness of the products and to ensure their safety of operation in a particular application. Performance characteristics on this data sheet outline the performance of newly supplied sensors. Output signal can drift below the lower limit over time.

